AUTUMN 2023

AT HOME WITH ELM

Kitchen Remodeling, Basement Renovations, Additions & More





We recently helped a young family with young kids with a master suite addition. The home previously had three bedrooms and two baths on the main level, and even though the master bath was the smallest, the kids always used that one, leaving the couple with no place that was just for them.

To create the master suite addition, we pushed off the back of the house to create a bedroom, bathroom, and closet area. This gave the couple the space and privacy they desired and allowed their oldest son to move into the old master bedroom, which he was thrilled about.

Since they already had intricate wallpaper and crystal light fixtures in the hallway, we continued that into the master bedroom. We found a softer patterned wallpaper and added a pretty trim detail behind the bed that flowed very nicely. These details, paired with the built-ins for storage, give the space a true master bedroom feel.

The bathroom turned out to be better than the homeowners could have imagined. Our clients wanted something pretty and clean with a lot of detail. The first thing you see is a pretty vanity with custom door details and a marble countertop.

In fact, all of the hard surfaces in the bathroom are marble – the floors are marble accented with a marble surround. On the opposite side of the bathroom is the wet room. It has





continued on page 4



Do You Need An "Accessible" Bathroom?

Mobility issues can make even the simplest of tasks a safety issue, and the bathroom can be one of the most dangerous spaces of all. That's why we are seeing more homeowners remodel their bathrooms with accessibility in mind.

If you have a family member who needs some extra accommodations in the bathroom, or if you are just looking ahead as you would like to age in place, here is some more information on accessibility to help you start planning your remodel.

What does "accessible" mean?

Having an accessible space in your home means it is designed specifically for people who have mobility issues to allow them to move around the space as safely as possible. Accessible spaces make a home a safer place for all family members, regardless of their abilities, and will allow family members who do have mobility issues to continue to have independence in their daily lives.

When undergoing a remodel, making the choice to widen doorways and use non-slip flooring is just the tip of the iceberg. Let's look at some features you can include in your bathroom remodel to make the space accessible.



How to incorporate accessible features into your bathroom

If you're worried that adding accessibility features will make your bathroom look more like a hospital than a luxurious retreat in your home, don't be. There are plenty of ways to incorporate safety features in your bathroom without sacrificing style.

If you have someone in your family who relies on a wheelchair, lowering the height of counters and sinks will make life much easier for them to perform daily tasks like washing their hands, brushing their teeth, or drying their hair.



You'll also want to include a zero-threshold shower with a large doorway to allow them to shower safely. These spaces can be designed to your preference and don't have to look out of place.

It's also a good Idea to look at how new home technology can help make your bathroom more accessible. Touchless faucets and smart toilets can reduce the germs that are spread in a bathroom. Having remote-controlled lighting is also an easy technological feature that will allow your loved one to enter the space safely without fumbling around in the dark looking for a light switch.

Why should you consider including accessible features in your bathroom?

It certainly doesn't hurt to include safety features in your bathroom, so if you're planning to remodel your bathroom, why not include them?

Not only will these features prevent all members of your family from having a dangerous and embarrassing fall, it may also help the resale value of your home if that is something that is important to you.

If you have more questions about designing a bathroom with accessibility in mind, we are here to help!



Need a new shower? Skip the Curbs

A curbless shower, also called a zero-threshold shower, is flush with the bathroom floor.

This type of shower is the best option if you're remodeling your shower with accessibility in mind because there are no curbs or steps; you simply walk into the shower without worrying about tripping. This is great for young kids, family members with limited mobility, and if you're planning to age in place.

While a curbless shower makes the bathroom more accessible, there are plenty of other reasons to consider including one in your bathroom remodel. Here are just a few:

Great for Small Spaces

Whether you're working with a large or a small bathroom, you'll be amazed at how much larger a curbless shower will make your bathroom look. Removing the curb opens allows the eye to see a seamless transition between the bathroom floor and the shower floor which makes the space look larger and more cohesive.

Easier to Clean

Having a handheld showerhead also makes the shower easier to clean since you have the ability to move the shower head to the spot that needs to be cleaned. Plus, there aren't as many crevices to clean, so it makes the job much easier.



They Look Great

Curbless showers are becoming the design standard in homes for all of the reasons listed above, but also because they look great. You can choose bathroom tile and hardware that reflects your personal style and contribute to the overall design theme you choose for your bathroom.

All in all, the curbless shower will make your bathroom look modern and refreshed, allowing you to enjoy the space for years to come!

Curbless showers are accessible, on-trend, and lower maintenance than other types of showers. If you'd like to include a curbless shower in your bathroom remodel, we would love to help you.

Products Designed forFunction, Style, Accessibility

If you're one of the many homeowners who is making accessibility a priority in your bathroom design, there are quite a few products you should consider including in your design. Let's take a look at a few of the must-haves:

Handheld Showerheads

A handheld showerhead is a must for those with limited mobility. They come with long hoses which make them convenient for those who need to remain seated while showering.

The handheld showerhead allows these people to bathe independently while reducing the risk of slips and falls. As if that isn't reason enough, handheld showerheads can help conserve water since they only spray water where they are needed and often come with a shut-off switch.

Decorative Grab Bars

An accessible bathroom needs to have grab bars around the toilet and also in the shower. These pieces of hardware can be an actual lifesaver!

The good news is, they have come a long way in terms of design and won't leave your bathroom looking like a



hospital room. You should be able to find grab bars that match the rest of the hardware in your bathroom, so they will blend in and complement the rest of the design.

Lever Handles on Faucets

Another smart modification you can make to your bathroom to make it more accessible is to install lever handles on faucets. These require less grip strength than a turning knob which will be extremely beneficial for someone with arthritis or other issues with hand strength.

For more ideas on how to create an accessible bathroom, contact us!

Fusing exceptional design with a proven process

CHARLOTTE NC PERMIT NO 1180


IN THIS ISSUE

Master Suite Addition

Products Designed for Function, Style, Accessibility



ELM Construction 4100 Autumn Lane #104 Vestavia Hills, AL 35243












Master Suite Addition That Seamlessly Blends


a walk-in shower with a dry-off nook. The tub is in its own niche, with a storage nook beside it. Lastly, we included a linen cabinet for even more storage.

At the back of the addition, we added a coffee porch with enough space for a couple of chairs which gives our clients a private space to sit and enjoy coffee in the morning or wine at night.

One of our goals was to make the addition look like it had always been part of the home. According to the clients, the new space seamlessly blends into the rest of the house, and they wouldn't change a thing.









See More of This Project

Point your phone's camera at this QR code to see a link to our gallery

